

Date:

Date: ___

Date:

DESIGN ENVELOPE 4372 TANGO

32-125 (1.25×1.25×3) 3212-00.55 SUBMITTAL

File No: 102.5184IEC

Date: NOVEMBER 08, 2021

Supersedes: NEW

Date: NEW

Job:		Represer	
		Order No	
Engineer:		Submitte	
Contractor:		Approve	
PUMP DESIGN DATA			
No. of pumps:	Tag:		
Total system design flow:		_L/s (USgpm)	
Head: m (ft)	Capacity split	%	
Flow per pump head:		_L/s (USgpm)	
Parallel flow:		_L/s (USgpm)	
Liquid:		•	
Temperature: °C (°F)	Specific gravity:		
Suction: 32 mm (1.25") Discharge: 32 mm (1.25")			
MEI ≥ 0.70			
MATERIALS OF CONSTRUCTION: LPDESF E-coated ductile iron A536 □ PN 25 CONSTRUCTION: HPDESF E-coated ductile iron A536	Gr 65-45-12, s		
MAXIMUM PUMP OPERA	TING CONDI	TIONS	
 □ PN 16 16 bars at 49°C (232 psig a 7 bars at 150°C (100 psig a □ PN 25 25 bars at 65°C (362 psig a 21 bars at 150°C (304 psig a 31 bars at	t 300°F) at 149°F)		
FLOW READOUT ACCURA	CY		
The Design Envelope model seld on the controls local keypad & d			

DEPM MOTOR AND CONTROL DATA

kW: 0.55

RPM: 3600

Motor enclosure: TEFC

Volts / Phase: □ 200-240 **V**/1ph □ 380-480 **V**/3ph

For 200-240V/3ph or 575V/3ph,

see File #:102.5159IEC

Efficiency: IE5

Orientation: Standard

Protocol (standard): □ BACnet[™] MS/TP

☐ BACnet™ TCP/IP ☐ Modbus RTU

Control enclosure: ☐ Indoor – IP 55

☐ Outdoor - IP 66

Fused disconnect switch: See File 100.8131

EMI/RFI control: Integrated filter designed to meet

EN61800-3

Harmonic suppression: Equivalent: 5% Ac line reactor

- Supporting IEEE 519-1992

 $requirements^{\star\star}$

Cooling: Fan-cooled, surface cooling

Ambient temperature: -10°C to +40°C up to 1000 meters

above sea level (+14 $^{\circ}$ F to +104 $^{\circ}$ F,

3300 ft)

Analog I/o: Two inputs, one output. Output

can be configured for voltage

or current

Digital I/o: Two inputs, two outputs. Outputs

can be configured as inputs

Relay outputs: Two programmable

Communication port: 1-RS485

** If supplied with the system electrical details, Armstrong will run a computer simulation of the system wide harmonics. If system harmonic levels are exceeded Armstrong can also recommend additional harmonic mitigation and the costs for such mitigation.

MECHANICAL SEAL DESIGN DATA

readout will be factory tested to ensure ±5% accuracy.

Seal type: 2A Stationary seat: Silicone carbide Secondary seal: EPDM Spring: Stainless steel Rotating hardware: Stainless steel

FLUID TYPE	ALL GLYCOLS >	30% WT CONC	ALL OTHER NO	N-POTABLE FLUIDS	POTABLE (DRI	NKING) WATER
Temperature	up to 93°c / 200°F	over 93°C / 200°F	up to 93°c / 200°F	over 93°C / 200°F	up to 93°C / 200°F	over 93°C / 200°F
Rotating face	Silicone carbide		Resin bonded carbon	Antimony loaded carbon	Resin bonded carbon	
Seat elastomer	EPDM (L-cup)	EPDM (O-ring)	EPDM (L-cup)	EPDM (0-ring)	EPDM (L-cup)	EPDM (0-ring)
Material code	SCSC L EPSS 2A	SCsc o epss 2A	C-SC L EPSS 2A	ACsc o epss 2A	C-SC L EPSS 2A	C-SC O EPSS 2A

2

OPTIONS

SENSORLESS BUNDLE (STANDARD)



Operation of pump without a remote sensor. Includes:

- Sensorless control
- Flow readout
- · Constant flow
- Constant pressure

Minimum system pressure to be maintained m (ft)

* If minimum maintained system pressure is not known: Default to 40% of design head

☐ PARALLEL SENSORLESS



Operation of multiple pumps without a remote sensor

Minimum system pressure to be maintained m (ft)

* If minimum maintained system pressure is not known: Default to 40% of design head

☐ ENERGY PERFORMANCE BUNDLE



Provides energy savings on oversized systems by adjusting pump parameters to on-site conditions. Includes:

- Auto-flow balancing Automatically determines control curve between design flow at on-site system head, and minimum (zero-head) flow for energy savings
- Maximum flow control Limits flow rate to pre-set maximum for potential energy savings

Maximum flow rate L/s (gpm)

☐ PROTECTION BUNDLE



Protects other flow sensitive equipment by setting limits of pump operation. Includes:

- Minimum flow control Attempts to maintain flow rate to pre-set minimum to protect equipment in system
- Bypass valve control Actuates a bypass valve to protect flow sensitive equipment if pre-set minimum flow rate is reached

Minimum flow rate L/s (gpm)

☐ DUAL SEASON SETUP



Pre-sets heating and cooling parameters for pumps in 2-pipe systems

Cooling

Outy point	L/s (gpm) at m (ft)
,	essure to be maintained
m ((tt)
Heating	
Outy point	L/s (gpm) at m (ft)
Minimum system pre	essure to be maintained m (ft)

OPTIONAL SERVICES

ON-SITE PUMP COMMISSIONING



PUMP MANAGER



Online service for sustained pump performance and enhanced reliability.

Available in 3 or 5 year terms

- * Requires an internet connection to be provided by building
- * Includes an extended warranty for parts and labour (wearable parts excluded)

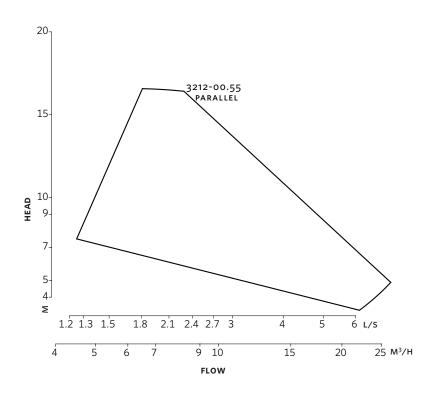
^{*}Only available if sensorless bundle is enabled

^{*}Available in single pump operation only

^{*}Only available if sensorless bundle is enabled

^{*}Available in single pump operation only

3

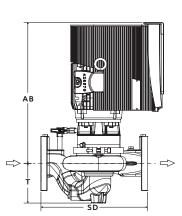


Performance curves are for reference only.

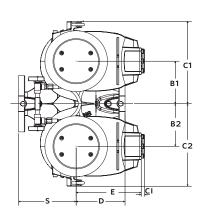
Confirm current performance data with Armstrong ADEPT Quote or ADEPT Select selection software.

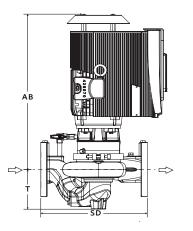
INDOOR

B1 B2 C2



OUTDOOR





DIMENSION DATA

	INDOOR	OUTDOOR (IP66/TEFC)
	(IP55/TEFC)	(IPOO/TEFC)
Size:	32-125	32-125
kW:	0.55	0.55
RPM:	3600	3600
Frame:	71	71
AB:	372 (14.64)	401 15.79)
B1:	148 (5.83)	148 (5.83)
B2:	148 (5.83)	148 (5.83)
C1:	279 (11.00)	279 (11.00)
C2:	279 (11.00)	279 (11.00)
CI:	_	70 (2.75)
D:	102 (4.00)	102 (4.00)
E:	152 (5.98)	163 (6.42)
s:	178 (7.02)	178 (7.02)
SD:	280 (11.02)	280 (11.02)
T:	89 (3.50)	89 (3.50)
Weight:	47.0 (104)	47.0 (104)

Dimensions - mm (inch) Weight - kg (lbs)

- Tolerance of ± 3 mm (± 0.125 ") should be used
- For exact installation, data please write factory for certified dimensions

TORONTO

23 BERTRAND AVENUE TORONTO, ONTARIO CANADA, M1L 2P3 +1 416 755 2291

BUFFALO

93 EAST AVENUE NORTH TONAWANDA, NEW YORK U.S.A., 14120-6594 +1 716 693 8813

DROITWICH SPA

POINTON WAY, STONEBRIDGE CROSS BUSINESS PARK DROITWICH SPA, WORCESTERSHIRE UNITED KINGDOM, WR9 OLW +44 8444 145 145

MANCHESTER

WOLVERTON STREET MANCHESTER UNITED KINGDOM, M11 2ET +44 8444 145 145

BANGALORE

#59, FIRST FLOOR, 3RD MAIN MARGOSA ROAD, MALLESWARAM BANGALORE, INDIA, 560 003 +91 80 4906 3555

SHANGHAI

unit 903, 888 north sichuan rd. Hongkou district, shanghai China, 200085 +86 21 5237 0909

SÃO PAULO

RUA JOSÉ SEMIÃO RODRIGUES AGOSTINHO, 1370 GALPÃO 6 EMBU DAS ARTES SAO PAULO, BRAZIL +55 11 4785 1330

LYON

93 RUE DE LA VILLETTE LYON, 69003 FRANCE +33 4 26 83 78 74

DUBAI

JAFZA VIEW 19, OFFICE 402 P.O.BOX 18226 JAFZA, DUBAI - UNITED ARAB EMIRATES +971 4 887 6775

MANNHEIM

DYNAMOSTRASSE 13 68165 MANNHEIM GERMANY +49 621 3999 9858

JIMBOLIA

STR CALEA MOTILOR NR. 2C JIMBOLIA 305400, JUD.TIMIS ROMANIA +40 256 360 030

ARMSTRONG FLUID TECHNOLOGY ESTABLISHED 1934

ARMSTRONGFLUIDTECHNOLOGY.COM